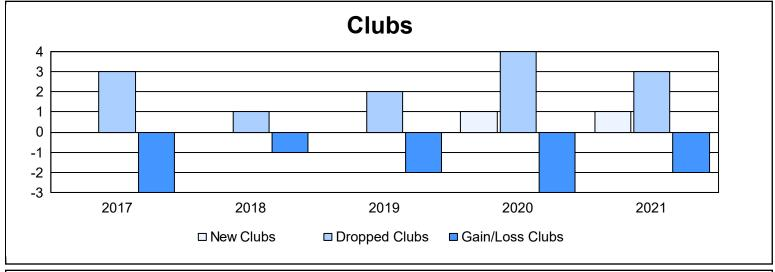
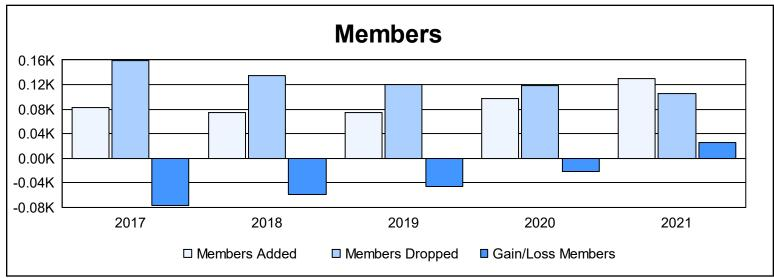
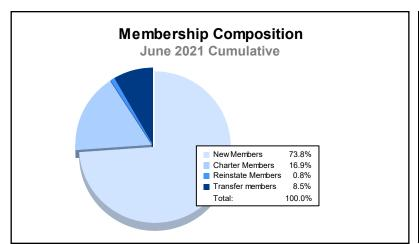
District 34 B

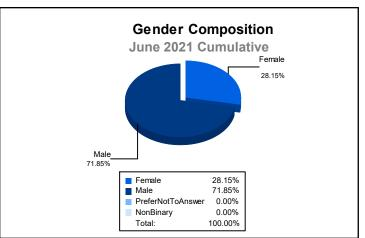
As of June 2021 Cumulative

Year	New Clubs	Dropped Clubs	Gain/ Loss Clubs	New Members	Charter Members	Reinstate Members	Transfer Members	Total Member Added	Total Members Dropped	Gain/ Loss Members
2016-2017	0	3	-3	65	8	2	7	82	159	-77
2017-2018	0	1	-1	68	1	1	5	75	134	-59
2018-2019	0	2	-2	72	0	1	1	74	120	-46
2019-2020	1	4	-3	71	20	4	2	97	118	-21
2020-2021	1	3	-2	96	22	1	11	130	105	25
Average	0	3	-2	74	10	2	5	92	127	-36









MBR0065 Page 2 of 2 5/10/2022 2:54:50AM